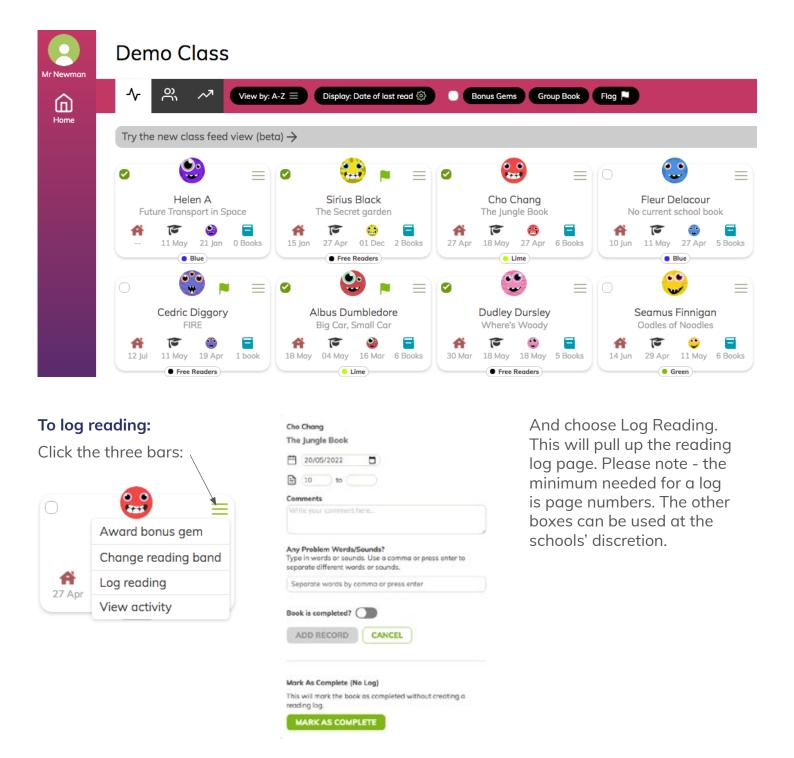
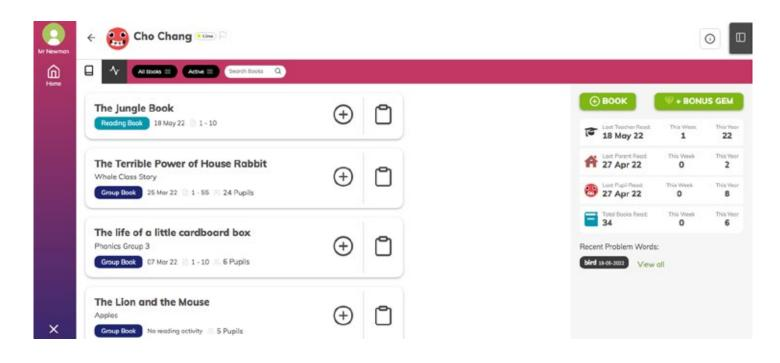
Class Page / Logging Reading / Adding Books

This page will give you an overview of the class and the most recent reading activity for each child. Use the View by: and Display: buttons to view different information about your class.



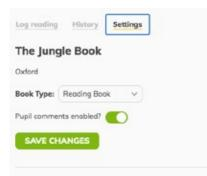


Click on a child to see their detailed reading log:



From here you see **active books** (tap this button to see **completed books**) and see the **activity feed** for the pupil. You can also see **data** about each pupil and any **recent problem words** from logs. Click **View all** to see all previous problem words.

Click on a book to get detailed information about it including its **history** and **settings**:



Delete Book? You can delete this book if you are not planning on using it.

DELETE

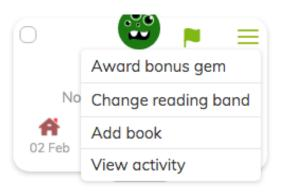
You can edit any comments by clicking History, selecting the comment and then the **settings cog**.

18 May 22 📄 1 - 10	You 🚱
Great use of sounds today!	
bird	

To Add a book:

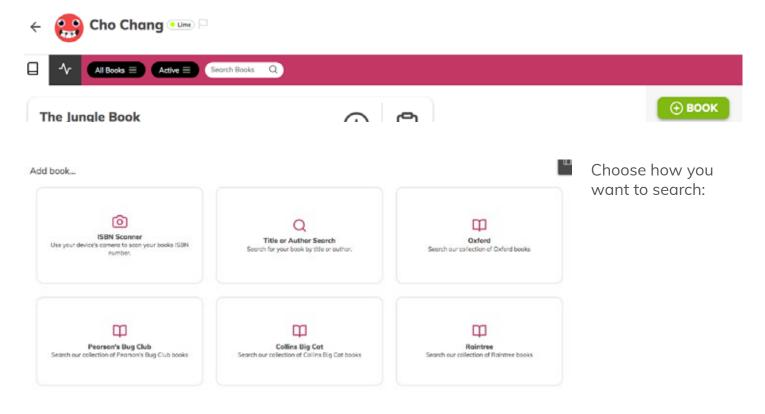
NOTE: pupils and parents can also add books to BoomReader. If your school policy is to hand out a reading book and ask parents/ pupils to log it- they can do so on the app.

If the child has no current reading book:





Or click on the child's name and then +book:



Type in the book title to search.

Add book...

	(Ocodles Search
Oodles of noodles Sarah and clare	ADD BOOK	Can't find your book? ADD NEW BOOK
Oodles of noodles Clare Helen Welsh and Sarah DeMonteverde	ADD BOOK	

Tap +Add Book to add it to a child.

If the book is not listed - click **Add New Book to add the book title manually**. This book will then be saved on the system for access next time.

