WELCOME TO BOOMREADER!

Please follow this simple guide for setting up your school ready to use BoomReader.

1: COMPLETE YOUR SIGN-UP

If you haven't already done so, please complete the profiles for yourself and the school.

If you have joined an existing school account that is already set-up, you can skip this step.

Your Profile	School Setup	Get Started
	About You	
	eacher profile here. Som own to pupils and parent	
First name	Last nome	
Russell	Newman	
We don't publicly de	play your first and lost norms	
	Public Profile	
This informa	tion is shown to porents	ond pupils.
and the second se	hisplay name	
61	Mr N	
C Vour Profile	Crhool Ceture	Cet Started
Your Profile	School Setup	Get Started
Your Profile	School Setup Create School	
Your Profile	Create School rs you access to all the fe GarWrite.	natures of GoRead and
Your Profile (One school occount give If your school alrea	Create School	ratures of GoRead and se ask your school
Your Profile One school occount give If your school akree admini	Create School is you access to all the fe Gowinte. dy has an account plea istrator to send you on I	ratures of GoRead and se ask your school
Your Profile One school occount give If your school akree admini	Create School is you occess to all the for Governe. dy has an account plea atrator to send you an l School name	ratures of GoRead and se ask your school
Your Profile One school occount give If your school akree admini	Create School is you access to all the fe Gowinte. dy has an account plea istrator to send you on I	ratures of GoRead and se ask your school
Your Profile	Create School is you occess to all the for Governe. dy has an account plea atrator to send you an l School name	ratures of GoRead and se ask your school
Your Profile One school occount give If your school akree admini	Create School is you occess to all the for Governe. dy has an account plea atrator to send you an l School name	ratures of GoRead and se ask your school
Your Profile (One school account give If your school akee admini UPLOAD	Create School is you occess to all the for Governe. dy has an account plea atrator to send you an l School name	cetures of Goffeod and se ask your school avvite.
Your Profile (One school account give if your school akee admini UPLOAD F	Create School is you access to all the fi Gowine. dy has an account plea atrator to send you an I School name School name	eatures of GoRead and se ask your school evite.
Your Profile (One school account give if your school akee admini UPLOAD F	Create School Is you access to all the fi Gowine dy has an account pleas attrator to send you an I School name (School name Postal Address	eatures of GoRead and se ask your school evite.
Vour Profile (One school occount give If your school alread odmini UPLOAD F This is used to Address 1	Create School Is you access to all the fi Gowine dy has an account pleas attrator to send you an I School name (School name Postal Address	eatures of GoRead and se ask your school evite.
Your Profile One school occount give If your school akee admini UPLOAD F This is used to	Create School Is you access to all the fi Gowine dy has an account pleas attrator to send you an I School name (School name Postal Address	eatures of GoRead and se ask your school evite.

ABOUT YOU

We'll only show your public profile to pupils and parents.

Please upload an image of yourself and set your display name.

SCHOOL DETAILS

Please enter the official name of your school/institution.

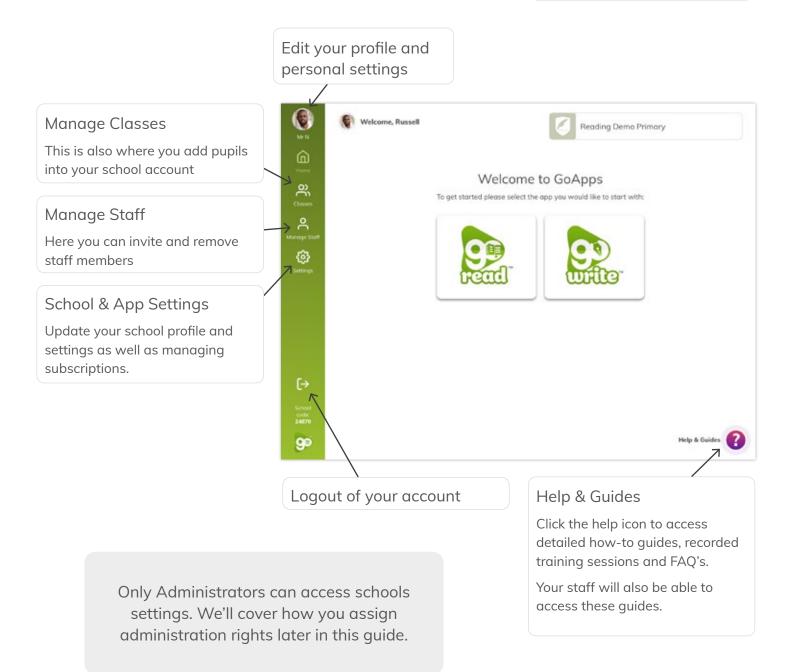
You can also upload your school crest or logo, this is shown to parents and pupils.

The postal address should be the official address of the school starting with the street address. This will be the default billing address & delivery address. We'll automatically add the school name to any correspondence



2: GETTING STARTED WITH BOOMREADER

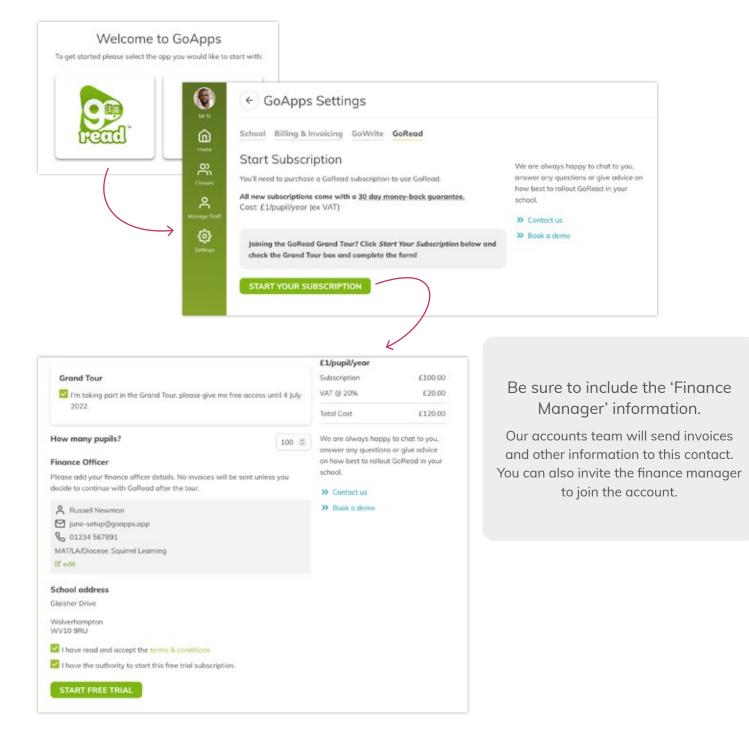
Before you set-up your account lets chat you through the basics of the Portal – this is where you manage your school settings, classes and staff as well as launch BoomReader. Includes tool for Reading and Writing - your school account gives access to both.





3: STARTING YOUR SUBSCRIPTION

Before you can access BoomReader you need to set-up your subscription. You need to have purchasing authority for your school to complete this step.





4: ADDING & MANAGING TEACHERS

You can invite staff members to join your school and assign administration rights to those that need access.

The administrator role is for any SLT/reading leads or anyone else that has responsibility for reading or financials in school.

Administrators can:

- Create classes
- Access school level data
- Make purchases
- Manage school settings

ш	All Active Staff	3 All Active Staff		
ome	Administrators	1 All / None Actions N	✓	
SSE5	Teachers	2 Mr N	admin	
0	Removed	0 Mr Slughorn		
ige Staff	1	🗌 🙆 Ms Umbridge		
CCC tings			Create Teacher Account Personal Info First name	2 0
sily filt	ter to see which		e.g. Penny	
	staff have		Parameter and the second	
	stan nave		Last name	
-	trator rights.		e.g. Lane	
-			C	
dminist	trator rights.		e.g. Lane	
dminis Ms Umb	trator rights. ^{vidge}	K	e.g. Lane Display name	
Ms Umb	trator rights. widge		e.g. Lane Display name e.g. Mrs Lane	
Ms Umb Ms Umb Personal Inf First name	trator rights. widge	K	e.g. Lane Display name e.g. Mrs Lane Email	
Ms Umb Ms Umb Invite s Personal Inf First name Dataset	trator rights. widge	RESEND INVITE Actions	e.g. Lane Display name e.g. Mrs Lane Email e.g. pennylane@yourschool.ac.uk	
Ms Umb Ms Umb Invite s Personal Inf First name Dataset	trator rights. widge	RESEND INVITE Actions	e.g. Lane Display name e.g. Mrs Lane Email e.g. pennylane@yourschool.ac.uk Role	
Ms Umb Ms Umb Invite s Personal Inf First name Dolores Last name Umbridge Display nam	trator rights. widge sent, waiting for activation fo	RESEND INVITE Actions	e.g. Lane Display name e.g. Mrs Lane Email e.g. pennylane@yourschool.ac.uk Role	
Ms Umb S Invite s Personal Inf First name Dalores Last name Umbridge Display nam Ms Umbridg	trator rights. widge sent, waiting for activation fo	RESEND INVITE Actions	e.g. Lane Display name e.g. Mrs Lane Email e.g. pennylane@yourschool.ac.uk Role Please select	
Ms Umb Ms Umb Invite s Dersonal Inf First name Data name Umbridge Display nam Ms Umbridge	trator rights. widge sent, waiting for activation fo	RESEND INVITE Actions	e.g. Lane Display name e.g. Mrs Lane Email e.g. pennylane@yourschool.ac.uk Role Please select)))
Ms Umb Ms Umb Invite s Dersonal Inf First name Data name Umbridge Display nam Ms Umbridge	trator rights. ridge sent, waiting for activation fo se(shown to pupils & parents) lige e@goapps.opp	RESEND INVITE Actions	e.g. Lane Display name e.g. Mrs Lane Email e.g. pennylane@yourschool.ac.uk Role Please select CREATE CANCEL We'll send t	hem an ema

TIP

There is no teacher app to download!

Bookmark **boomhub.app** on staff school devices. Save it as an icon on staff iPads and tablets.

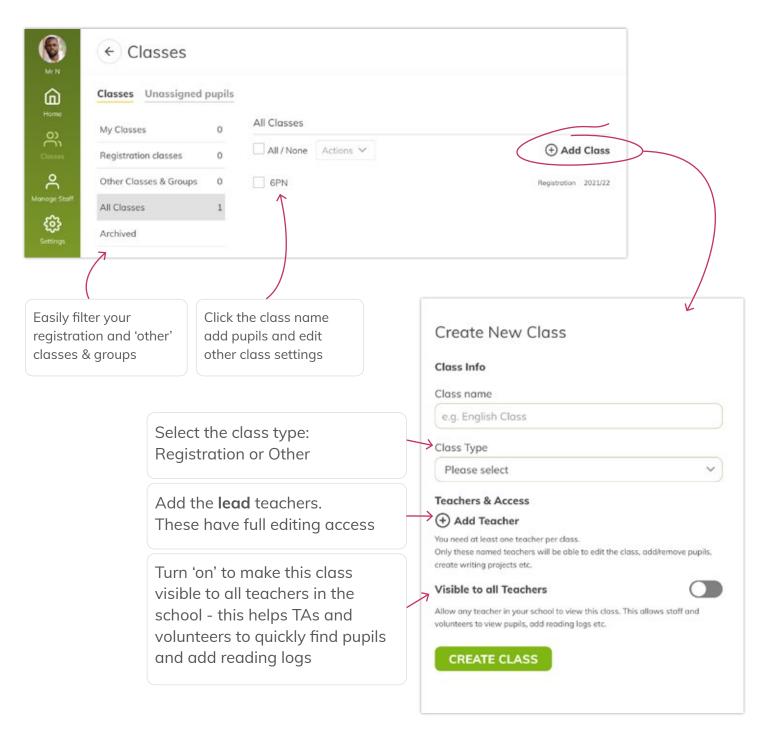


4 WWW.BOOMREADER.CO.UK

5: ADDING & MANAGING CLASSES

We recommend you start with your registration classes.

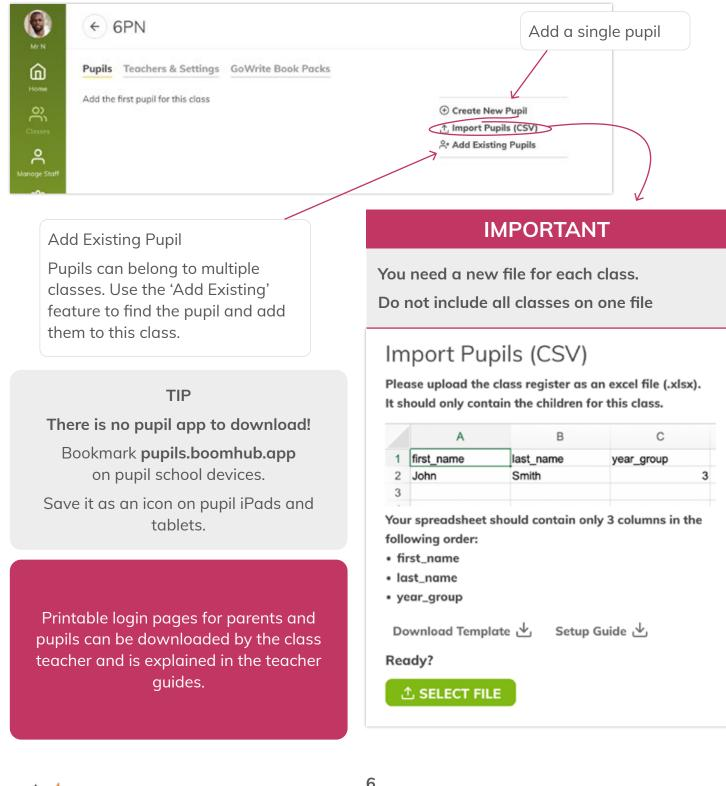
You can also create 'other' groups for phonics, reading groups or other needs.





6: ADDING PUPILS

You can add individual pupils or upload a csv (Comma Separated Values) file that contains the pupils for the whole class.



oreader

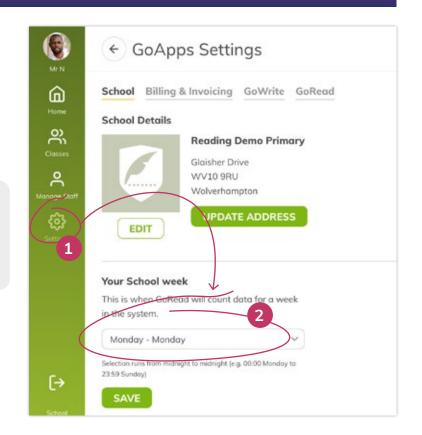
7: SCHOOL WEEK SETTINGS

Please select when you wish your school week to start for reporting purposes.

As an example, this is used to show information on the number of reads each week.

TIP

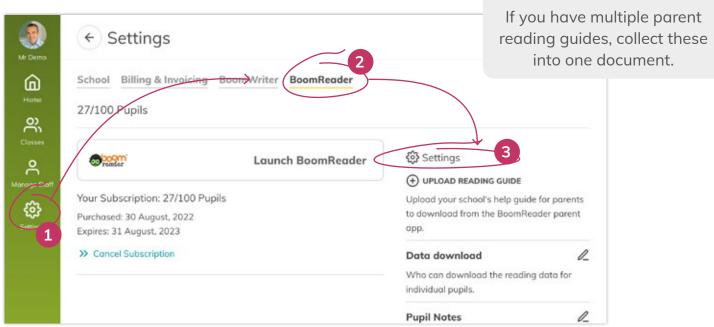
This section is also where you can add/ change your school logo and address



TIP

8: BOOMWRITER SPECIFIC SETTINGS

Please review and update the settings for the reading app such as appropriate access permissions to select features and optionally uploading parent reading guides





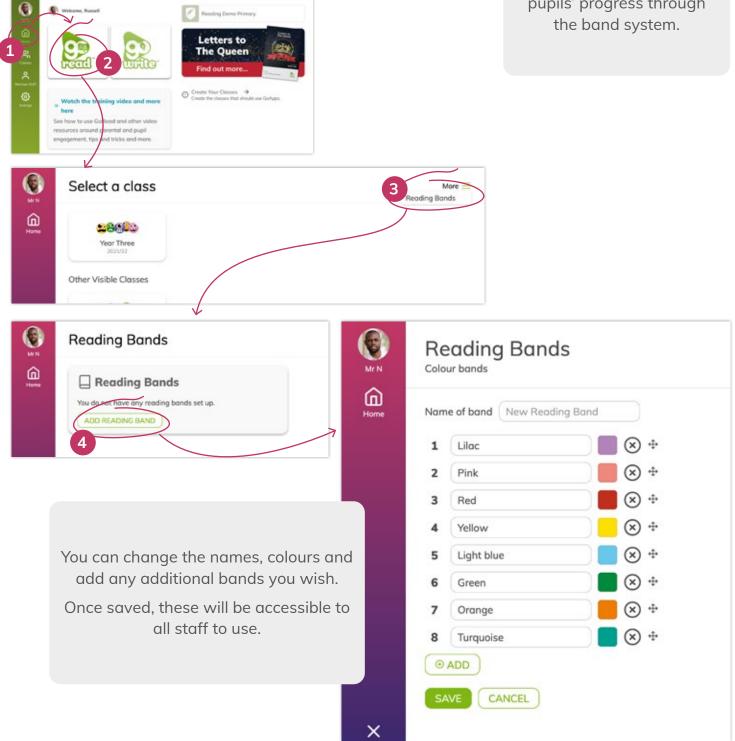
9: SET READING BANDS (OPTIONAL)

If you wish to use a reading band system, we have made it so that teachers can assign a band to a pupil.

Administrators can create and edit your schools' bands

GoRead assigns a band to a pupil instead of a book.

BoomReader will track your pupils' progress through the band system.





WEBSITES TO ALLOW

If you experience any issues using the website, please ensure your technical support have allowed these sites/domains to be accessible from your school internet:

Root domains used by the apps (all https only):

- boomreader.co.uk
- boomwriter.co.uk
- boomhub.app

- go-read.co.uk
- go-write.co.uk
- goapps.app
- go-read.app
- go-write.app

The application uses several sub-domains to handle user and data access. A wildcard rule should be applied to allow access to any subdomains, e.g. *.boomhub.app

Some of the apps also access data using WebSocket Secure protocol (wss). You may need to add specifc rules for these:

- wss://api-portal.boomhub.app
- wss://api.goapps.app

THAT'S IT! YOUR SCHOOL IS SET UP AND READY FOR BOOMREADER.

If you have questions or need any support with this, please email support@goapps.app and we will be happy to assist you.

